Course Notes

Mathematical Models, Spring 2015

Queens College, Math 245

Prof. Christopher Hanusa

http://qcpages.qc.edu/~chanusa/courses/245/15/

Introduction — $\S1.1 \& 1.2$

What is a model?

A model is an object or concept used to represent something else. It converts reality to a form we can comprehend.

▶ Reality: How to understand the aerodynamics of an airplane?

Introduction — $\S1.1 \& 1.2$

What is a model?

A model is an object or concept used to represent something else. It converts reality to a form we can comprehend.

▶ Reality: How to understand the aerodynamics of an airplane? Model: Use a model airplane or a computer simulation. Introduction — $\S1.1 \& 1.2$

What is a model?

A model is an object or concept used to represent something else. It converts reality to a form we can comprehend.

- Reality: How to understand the aerodynamics of an airplane? Model: Use a model airplane or a computer simulation.
- ▶ Reality: Politics flows between left-wing and right-wing ideas.

What is a model?

A model is an object or concept used to represent something else. It converts reality to a form we can comprehend.

- ▶ Reality: How to understand the aerodynamics of an airplane? Model: Use a model airplane or a computer simulation.
- ▶ Reality: Politics flows between left-wing and right-wing ideas.
 Model: Think of public opinion as a pendulum.

Introduction — §1.1 & 1.2

What is a model?

A model is an object or concept used to represent something else. It converts reality to a form we can comprehend.

- ▶ Reality: How to understand the aerodynamics of an airplane? Model: Use a model airplane or a computer simulation.
- ▶ Reality: Politics flows between left-wing and right-wing ideas.
 Model: Think of public opinion as a pendulum.

A mathematical model is a model involving mathematical concepts.

What is a model?

A model is an object or concept used to represent something else. It converts reality to a form we can comprehend.

- ▶ Reality: How to understand the aerodynamics of an airplane? Model: Use a model airplane or a computer simulation.
- ▶ Reality: Politics flows between left-wing and right-wing ideas.
 Model: Think of public opinion as a pendulum.

A mathematical model is a model involving mathematical concepts.

IN THIS CLASS:

We take real-world situations and represent them using mathematics.

- Model the position of a falling object by function fitting.
- ▶ Model people waiting using a **computer simulation**.
- ▶ Model allocating resources using a **system of inequalities**.

What is a model?

A model is an object or concept used to represent something else. It converts reality to a form we can comprehend.

- ▶ Reality: How to understand the aerodynamics of an airplane? Model: Use a model airplane or a computer simulation.
- ▶ Reality: Politics flows between left-wing and right-wing ideas.
 Model: Think of public opinion as a pendulum.

A mathematical model is a model involving mathematical concepts.

IN THIS CLASS:

We take real-world situations and represent them using mathematics.

- ▶ Model the position of a falling object by **function fitting**.
- ▶ Model people waiting using a **computer simulation**.
- ▶ Model allocating resources using a **system of inequalities**.

Then we must analyze our models to determine their applicability.

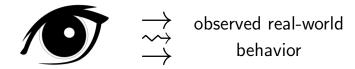
As scientists, we want to understand how the world works.






observed real-world behavior

As scientists, we want to understand how the world works.



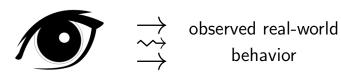
- ▶ What is happening?
- ▶ What are the reasons for the behavior?

As scientists, we want to understand how the world works.



- ▶ What is happening?
- ▶ What are the reasons for the behavior?
- ▶ How do we convey that our reasoning is plausible?

As scientists, we want to understand how the world works.



▶ What is happening?

(Observation)

▶ What are the reasons for the behavior?

- (Hypothesis)
- ▶ How do we convey that our reasoning is plausible? ("proof")
 - Use the language of mathematics! —

 $\textbf{Goal:} \ \ \textbf{Understand what is involved in "mathematical modeling"}.$

First Step: Formulation.

Goal: Understand what is involved in "mathematical modeling".

First Step: Formulation.

➤ State the question. If the question is vague, make it precise. If the question is too big, subdivide it into manageable parts.

Goal: Understand what is involved in "mathematical modeling".

First Step: Formulation.

- ► State the question. If the question is vague, make it precise. If the question is too big, subdivide it into manageable parts.
- ▶ Identify factors. Decide which quantities influence the behavior. Determine relationships between the quantities.

Goal: Understand what is involved in "mathematical modeling".

First Step: Formulation.

- ▶ State the question. If the question is vague, make it precise. If the question is too big, subdivide it into manageable parts.
- ▶ Identify factors. Decide which quantities influence the behavior. Determine relationships between the quantities.

[Important: we are introducing

Goal: Understand what is involved in "mathematical modeling".

First Step: Formulation.

- ▶ State the question. If the question is vague, make it precise. If the question is too big, subdivide it into manageable parts.
- ▶ Identify factors. Decide which quantities influence the behavior. Determine relationships between the quantities.

[Important: we are introducing _____.

▶ Describe mathematically. Assign each quantity a variable. Represent each relationship with an equation. Introduction — §1.1 & 1.2

Motivating Example: Gravity by Galileo

Example. In Galileo's time, a key question changed from:

Why do objects fall? —to— How do objects fall?

Example. In Galileo's time, a key question changed from:

Why do objects fall? —to— How do objects fall?

(Philosophical question)

Introduction — §1.1 & 1.2

Motivating Example: Gravity by Galileo

```
Example. In Galileo's time, a key question changed from:
```

```
Why do objects fall? —to— How do objects fall? (Philosophical question) (Describe a falling object's velocity)
```

Example. In Galileo's time, a key question changed from:

First Step: Formulation.

- ► State the question.
- Identify factors.

Example. In Galileo's time, a key question changed from:

First Step: Formulation.

- State the question. What formula describes an object's position as it falls?
- Identify factors.

Example. In Galileo's time, a key question changed from:

First Step: Formulation.

- ► State the question. (Precise! What is an answer?) What formula describes an object's position as it falls?
- ▶ Identify factors.

Example. In Galileo's time, a key question changed from:

First Step: Formulation.

- ► State the question. (Precise! What is an answer?) What formula describes an object's position as it falls?
- ▶ Identify factors. Galileo chose only distance, time, and velocity. Other variables?:
- Describe mathematically.

Example. In Galileo's time, a key question changed from:

First Step: Formulation.

- ► State the question. (Precise! What is an answer?) What formula describes an object's position as it falls?
- ▶ Identify factors. Galileo chose only distance, time, and velocity. Other variables?:

Simplifying Assumption: Velocity is proportional to the distance fallen.

Example. In Galileo's time, a key question changed from:

First Step: Formulation.

- ► State the question. (Precise! What is an answer?) What formula describes an object's position as it falls?
- ▶ Identify factors. Galileo chose only distance, time, and velocity. Other variables?: ______

Simplifying Assumption: Velocity is proportional to the distance fallen.

▶ Describe mathematically. Assign variables. Call distance x, time t, and velocity v.

Example. In Galileo's time, a key question changed from:

First Step: Formulation.

- ► State the question. (Precise! What is an answer?) What formula describes an object's position as it falls?
- ▶ Identify factors. Galileo chose only distance, time, and velocity. Other variables?: ______

Simplifying Assumption: Velocity is proportional to the distance fallen.

► Describe mathematically.

Assign variables. Call distance x, time t, and velocity v.

Then relationships give equations:

Velocity and distance are related:

Example. In Galileo's time, a key question changed from:

First Step: Formulation.

- ► State the question. (Precise! What is an answer?) What formula describes an object's position as it falls?
- ▶ Identify factors. Galileo chose only distance, time, and velocity. Other variables?: ______

Simplifying Assumption: Velocity is proportional to the distance fallen.

Describe mathematically.

Assign variables. Call distance x, time t, and velocity v.

Then relationships give equations:

Velocity and distance are related: $v = \frac{dx}{dt}$.

Example. In Galileo's time, a key question changed from:

```
Why do objects fall? —to— How do objects fall? (Philosophical question) (Describe a falling object's velocity)
```

First Step: Formulation.

- ► State the question. (Precise! What is an answer?) What formula describes an object's position as it falls?
- ▶ Identify factors. Galileo chose only distance, time, and velocity. Other variables?: ______

Simplifying Assumption: Velocity is proportional to the distance fallen.

▶ Describe mathematically.

Assign variables. Call distance x, time t, and velocity v.

Then relationships give equations:

Velocity and distance are related: $v = \frac{dx}{dt}$.

And *proportional* means v = ax for some constant a. (Goal?)

▶ After the formulation step, we have variables and equations.

- ▶ After the formulation step, we have variables and equations.
- ▶ Do some analysis to develop **mathematical conclusions**.

- ▶ After the formulation step, we have variables and equations.
- ▶ Do some analysis to develop **mathematical conclusions**.

Second Step: Mathematical Manipulation.

This may entail one or more of:

- ▶ After the formulation step, we have variables and equations.
- ▶ Do some analysis to develop **mathematical conclusions**.

Second Step: Mathematical Manipulation.

This may entail one or more of:

▶ Calculations

- ▶ After the formulation step, we have variables and equations.
- ▶ Do some analysis to develop **mathematical conclusions**.

Second Step: Mathematical Manipulation.

This may entail one or more of:

► Calculations

▶ Proving a theorem

- ▶ After the formulation step, we have variables and equations.
- ▶ Do some analysis to develop **mathematical conclusions**.

Second Step: Mathematical Manipulation.

This may entail one or more of:

- ► Calculations
- Proving a theorem
- ► Solving an equation

- ▶ After the formulation step, we have variables and equations.
- ▶ Do some analysis to develop **mathematical conclusions**.

Second Step: Mathematical Manipulation.

This may entail one or more of:

- ► Solving an equation ► Other...

- ▶ After the formulation step, we have variables and equations.
- ▶ Do some analysis to develop **mathematical conclusions**.

Second Step: Mathematical Manipulation.

This may entail one or more of:

- ► Solving an equation ► Other...

In our gravity example,

We have both $v = \frac{dx}{dt}$ and v = ax. Set them equal.

- ▶ After the formulation step, we have variables and equations.
- ▶ Do some analysis to develop **mathematical conclusions**.

Second Step: Mathematical Manipulation.

This may entail one or more of:

- ► Solving an equation ► Other...

In our gravity example,

We have both $v = \frac{dx}{dt}$ and v = ax. Set them equal.

This gives the (differential) equation: $\frac{dx}{dt} = ax$.

- ▶ After the formulation step, we have variables and equations.
- ▶ Do some analysis to develop **mathematical conclusions**.

Second Step: Mathematical Manipulation.

This may entail one or more of:

- ► Solving an equation ► Other...

In our gravity example,

We have both $v = \frac{dx}{dt}$ and v = ax. Set them equal.

This gives the (differential) equation: $\frac{dx}{dt} = ax$.

Solving gives the equation $x(t) = ke^{at}$ for constants a and k.

- ▶ After the formulation step, we have variables and equations.
- ▶ Do some analysis to develop **mathematical conclusions**.

Second Step: Mathematical Manipulation.

This may entail one or more of:

- ► Solving an equation ► Other...

In our gravity example,

We have both $v = \frac{dx}{dt}$ and v = ax. Set them equal.

This gives the (differential) equation: $\frac{dx}{dt} = ax$.

Solving gives the equation $x(t) = ke^{at}$ for constants a and k.

Something is not quite right...

Introduction — §1.1 & 1.2

Steps of the Modeling Process

We have a mathematical conclusion, but does it give a "right answer"?

Introduction — $\S1.1 \& 1.2$

Steps of the Modeling Process

We have a mathematical conclusion, but does it give a "right answer"?

The most important step of the modeling process is:

Third Step: Evaluation.

Introduction — $\S1.1 \& 1.2$

Steps of the Modeling Process

We have a mathematical conclusion, but does it give a "right answer"?

The *most important* step of the modeling process is:

Third Step: Evaluation.

Translate the results back to the real-world situation and ask questions:

We have a mathematical conclusion, but does it give a "right answer"?

The *most important* step of the modeling process is:

Third Step: **Evaluation**.

Translate the results back to the real-world situation and ask questions:

- ▶ Has the model explained the real-world observations?
- ▶ Are the answers we found accurate enough?
- ▶ Were our assumptions good assumptions?
- ▶ What are the strengths and weaknesses of our model?
- ▶ Did we make any mistakes in our mathematical manipulations?

Introduction — §1.1 & 1.2

Steps of the Modeling Process

We have a mathematical conclusion, but does it give a "right answer"?

The most important step of the modeling process is:

Third Step: Evaluation.

Translate the results back to the real-world situation and ask questions:

- ▶ Has the model explained the real-world observations?
- ▶ Are the answers we found accurate enough?
- Were our assumptions good assumptions?
- ▶ What are the strengths and weaknesses of our model?
- ▶ Did we make any mistakes in our mathematical manipulations?

If there are any problems,

- ▶ **Go back** to the First Step, Formulation.
- ► Change your assumptions!
- ▶ Start the modeling process over.

Third Step: Evaluation.

Our mathematical calculations imply that the position of a falling object is $x(t) = ke^{at}$.

Third Step: Evaluation.

Our mathematical calculations imply that the position of a falling object is $x(t) = ke^{at}$.

In our real-world situation, we can set initial position to be 0. Mathematically, x(0) = 0.

Third Step: Evaluation.

Our mathematical calculations imply that the position of a falling object is $x(t) = ke^{at}$.

In our real-world situation, we can set initial position to be 0. Mathematically, x(0) = 0.

This lets us solve for k in our equation:

$$0 = x(0) = ke^{a0} = ke^0 = k$$
.

Third Step: Evaluation.

Our mathematical calculations imply that the position of a falling object is $x(t) = ke^{at}$.

In our real-world situation, we can set initial position to be 0. Mathematically, x(0) = 0.

This lets us solve for k in our equation:

$$0 = x(0) = ke^{a0} = ke^0 = k$$
.

So k = 0. Plugging into our equation implies

Third Step: Evaluation.

Our mathematical calculations imply that the position of a falling object is $x(t) = ke^{at}$.

In our real-world situation, we can set initial position to be 0. Mathematically, x(0) = 0.

This lets us solve for k in our equation:

$$0 = x(0) = ke^{a0} = ke^0 = k$$
.

So k = 0. Plugging into our equation implies x(t) = 0.

Third Step: Evaluation.

Our mathematical calculations imply that the position of a falling object is $x(t) = ke^{at}$.

In our real-world situation, we can set initial position to be 0. Mathematically, x(0) = 0.

This lets us solve for k in our equation:

$$0 = x(0) = ke^{a0} = ke^0 = k$$
.

So k = 0. Plugging into our equation implies x(t) = 0.

In words, this means that our object stays at rest for all t.

Third Step: Evaluation.

Our mathematical calculations imply that the position of a falling object is $x(t) = ke^{at}$.

In our real-world situation, we can set initial position to be 0. Mathematically, x(0) = 0.

This lets us solve for k in our equation:

$$0 = x(0) = ke^{a0} = ke^0 = k$$
.

So k = 0. Plugging into our equation implies x(t) = 0.

In words, this means that our object stays at rest for all t.

EPIC FAIL!

Third Step: Evaluation.

Our mathematical calculations imply that the position of a falling object is $x(t) = ke^{at}$.

In our real-world situation, we can set initial position to be 0. Mathematically, x(0) = 0.

This lets us solve for k in our equation:

$$0 = x(0) = ke^{a0} = ke^0 = k$$
.

So k = 0. Plugging into our equation implies x(t) = 0.

In words, this means that our object stays at rest for all t.

EPIC FAIL!

Perhaps the proportionality assumption is incorrect?

First Step: Formulation.

Alternate assumption: The velocity is proportional to the time it has been falling. In particular, the velocity increases by 32 ft/sec.

First Step: Formulation.

Alternate assumption: The velocity is proportional to the time it has been falling. In particular, the velocity increases by 32 ft/sec.

Mathematically, we have the equations v = 32t and $v = \frac{dx}{dt}$.

First Step: Formulation.

Alternate assumption: The velocity is proportional to the time it has been falling. In particular, the velocity increases by 32 ft/sec.

Mathematically, we have the equations v = 32t and $v = \frac{dx}{dt}$.

Second Step: Mathematical Manipulation.

Integrating gives $x(t) = 16t^2 + C$.

First Step: Formulation.

Alternate assumption: The velocity is proportional to the time it has been falling. In particular, the velocity increases by 32 ft/sec.

Mathematically, we have the equations v = 32t and $v = \frac{dx}{dt}$.

Second Step: Mathematical Manipulation.

Integrating gives $x(t) = 16t^2 + C$.

Since x(0) = 0 we can find C = 0.

First Step: Formulation.

Alternate assumption: The velocity is proportional to the time it has been falling. In particular, the velocity increases by 32 ft/sec.

Mathematically, we have the equations v = 32t and $v = \frac{dx}{dt}$.

Second Step: Mathematical Manipulation.

Integrating gives $x(t) = 16t^2 + C$.

Since x(0) = 0 we can find C = 0.

Therefore an object falling from rest has position $x(t) = 16t^2$.

First Step: Formulation.

Alternate assumption: The velocity is proportional to the time it has been falling. In particular, the velocity increases by 32 ft/sec.

Mathematically, we have the equations v = 32t and $v = \frac{dx}{dt}$.

Second Step: Mathematical Manipulation.

Integrating gives $x(t) = 16t^2 + C$.

Since x(0) = 0 we can find C = 0.

Therefore an object falling from rest has position $x(t) = 16t^2$.

Third Step: Evaluation.

This function agrees well with observations in many instances.

First Step: Formulation.

Alternate assumption: The velocity is proportional to the time it has been falling. In particular, the velocity increases by 32 ft/sec.

Mathematically, we have the equations v = 32t and $v = \frac{dx}{dt}$.

Second Step: Mathematical Manipulation.

Integrating gives $x(t) = 16t^2 + C$.

Since x(0) = 0 we can find C = 0.

Therefore an object falling from rest has position $x(t) = 16t^2$.

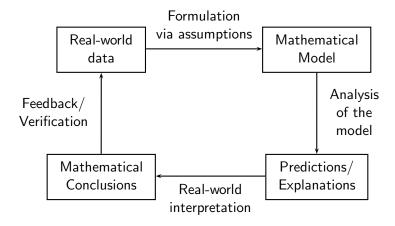
Third Step: Evaluation.

This function agrees well with observations in many instances.

(Although not all!)

The Modeling Process

This chart summarizes the modeling process.



To do well in this class:

- ► Come to class prepared.
 - Print out and read over course notes.
 - Read assigned sections before class.
- ► Form good study groups.
 - Discuss homework and classwork.
 - Final project is a group project.
 - ► You will depend on this group.
- Put in the time.
 - ► Three credits = (at least) nine hours / week out of class.
 - ▶ Homework stresses key concepts from class; learning takes time.
- Stay in contact.
 - If you are confused, ask questions (in class and out).
 - Don't fall behind in coursework or project.
 - I need to understand your concerns.

Homework posted online; Email me by Monday.

Choosing a problem statement.

Group Activity. Arrange yourselves into groups of four or five people, with people you **don't know**.

- ▶ Introduce yourself. (your name, where you're from, your major)
- ► Fill out **the front of** your notecard:
 - ▶ Write your name. (Stylize if you wish.)
 - Write a few words related to your name.
 - Draw something in the remaining space.
- ▶ Discuss with your groupmates why you wrote what you wrote.
- Exchange contact information. (phone / email / other)
- Work in your group on the worksheet.